

Auditor Report on the Southeast Energy Exchange Market

Presented to:

2024 Annual SEEM Board Meeting

By Potomac Economics
Independent Market Auditor

December 11, 2024





2024 Board Report

- Potomac Economics serves as the independent Market Auditor for the SEEM.
- This presentation provides a Board summary for recent activity including
 - ✓ Auditing SEEM system performance
 - ✓ Trading and Liquidity;
 - ✓ Market Concentration
 - Prices, and
 - ✓ Network Usage and Constraints
 - Conclusions and Recommendations



Market Auditing Function

- SEEM is audited by calculating screens, metrics, and other analyses on a daily basis.
- Screens are based on specific requirements in Auditing Process in the SEEM Market Rules.
- In 2023, the screens verified that the market software and outcomes functioned as intended.



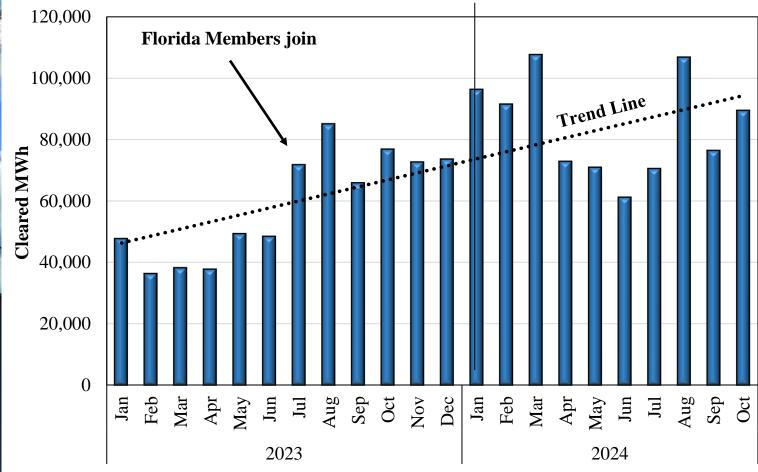
Key Findings

- SEEM Trading volumes have increased since the project began in November 2020
 - ✓ Both March and August 2024 had over 100,000 MWh cleared.
 - ✓ The twelve-month average as of Oct 20202 is over 80,000 MWh
- The charts on slides 5 and 6 show the time trend in trading growth
 - ✓ Over the entire history of SEEM, the trend is steeper due to new members joining in July 2023.
 - ✓ Since July 2023, the trend is positive, but slower.
- We observed over time that in periods of unusual demand (e.g., winter storms), trading would decline.
 - ✓ The Table on slide 7 shows an evaluation of trading activity and underlying electricity demand (measure using degree days).



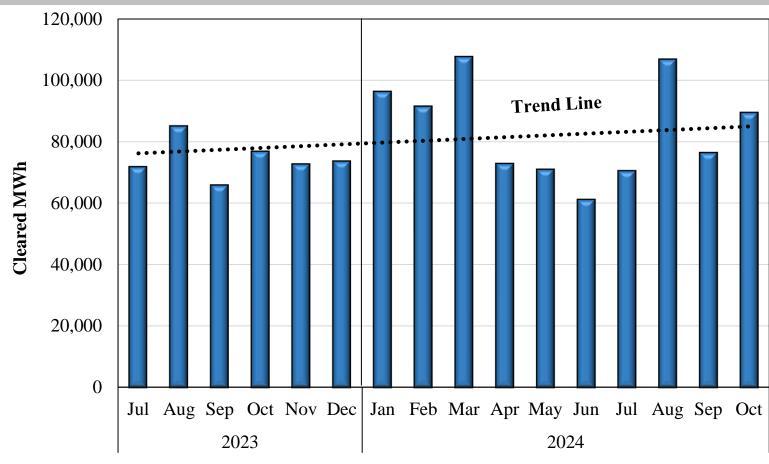


Trend in Cleared Trades Since Inception





Trend in Cleared Trades Since July 2023





Trading Activity

- We measured the statistical correlation among various market indicators and over different time periods.
 - ✓ We found positive statistical correlation between prices and bids more demand, higher prices, Consistent with economic theory
 - ✓ We found negative statistical correlation between prices and offers more supply, lower prices; Also consistent with economic theory
 - ✓ Degree Days (DD) are used as a proxy for demand. DD are essentially the temperature departure from 65 degrees.
 - ✓ However, we found no statistical correlation between trade volume and DD;
 - We found a strong and **negative** between correlation supply offers;
 - We found a strong and positive correlation bids DD;



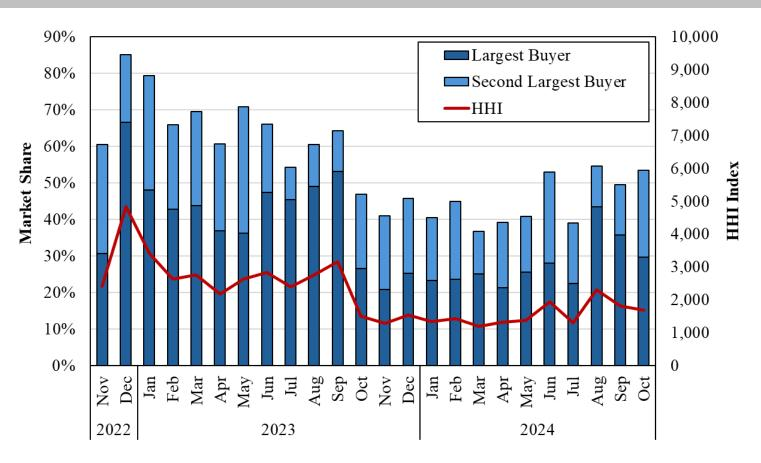
Market Concentration

- Next slide shows seller market shares and concentration
- Market shares are measured to view competitiveness
 - ✓ Not determinative of market power
- Top seller share declined with Florida participants
 - ✓ Favorable decrease in top market shares
- HHI measures market concentration
 - ✓ Used to determine market competitiveness
 - Calculated by squaring market share of each firm
 - ✓ Lower values indicate less concentrated market
- HHI in SEEM market highly concentrated
 - ✓ Significant decrease over time is favorable to market effectiveness
- Buyer market share shows similar trend to seller market share





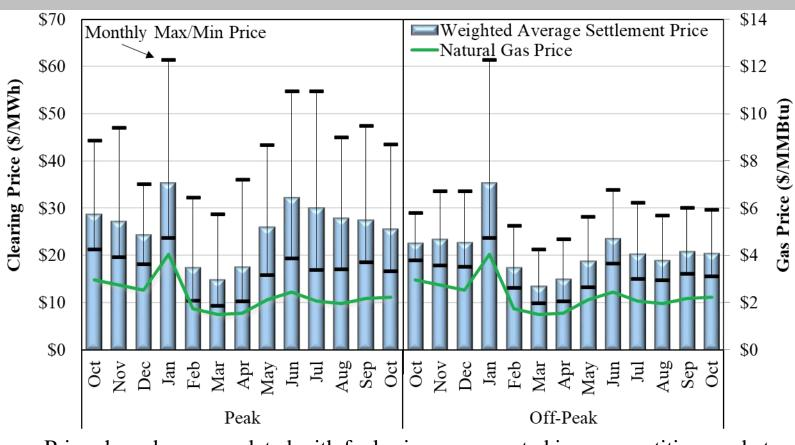
Seller Market Concentration



• The market has become less concentrated as new participants joined in July and as liquidity has increased POTON



Summary of Market Pricing in 2023



- Prices have been correlated with fuel prices as expected in a competitive market.
- Locational differences caused by network constraints explain much of the range in prices average price by segment ranged from \$10 to \$60/MWh. POTOMAC



Evaluation of Network Usage

- We evaluation the SEEM transactions by path segments
 - ✓ 309 unique segments with ATC values, 51 without ATC (unlimited)
 - Evaluated all segments and all intervals
- This evaluation shows that segments generally remained available for SEEM trades
 - Many top paths have over 90% of their intervals uncleared
 - ✓ Less than 7 percent of the segments were constrained;

Cases	Intervals	%
Partially Used	208,729	2.2%
Fully Used	7,405	0.1%
Unavailable	611,740	6.5%
Uncleared	8,634,008	91.3%



Conclusions and Recommendations

- SEEM platform implementation and operation has been successful
 - ✓ Florida participants integrated in 2023
 - ✓ Liquidity and competitiveness increased over the year
 - Traders have provided positive feedback on SEEM
- Recommendation to Improve Current Market
 - ✓ SEEM publishes the daily average price for transactions after the day
 - ✓ We recommend SEEM publish hourly average prices in real time to improve the price discovery for participants
- Benefits of improved price discovery
 - ✓ Would help inform more competitive and efficient bids and offers
 - ✓ Could inform other real-time decisions by participants (e.g., starting a fast start unit)





Long-Term Potential Improvements

- SEEM's current market has performed well under its limited scope
 - ✓ It facilitates very short, near-term exchanges of economic energy
- Additional benefits and efficiency could be achieved by transacting further ahead and for longer periods.
- If there is interest, SEEM could consider implementing additional transaction timeframes within the operating day or day-ahead.
- Such an expansion would require:
 - ✓ Bids by buyers and offers by sellers that are comparable to the current market; *and*
 - ✓ Offers by the holders of transmission reservations to make them available at a submitted cost (does not exist in the current market).
- For example, an hourly day-ahead market could facilitate fuller utilization of transmission that would improve resource commitments.





Thank You

